### Intersections of Our Lives

## Experiences and Priorities for Women of Color



#### Who We Are

#### We are a Reproductive Justice collaborative







We focus on elevating the unity and solidarity between all women of color and manifesting the change that these communities desire.

We address civil rights, justice, reproductive health and equality issues.

We recognize the cumulative impact of multiple forms of oppression in people's lives and work to dismantle systemic racism.

#### **Our Survey**

#### Survey Findings from a national mixed mode survey of:

- 850 Black women registered voters,
- 850 Latina/x women registered voters, and
- 850 Asian American and Pacific Islander women registered voters
- Ethnic oversamples among AAPI and Latina/x communities
- Regional oversamples in Florida, Georgia, Texas, Virginia

Survey conducted March 14 - April 2, 2024 by Lake Research Partners and HIT Strategies

## What We Found





# Where Things Stand for Women of Color



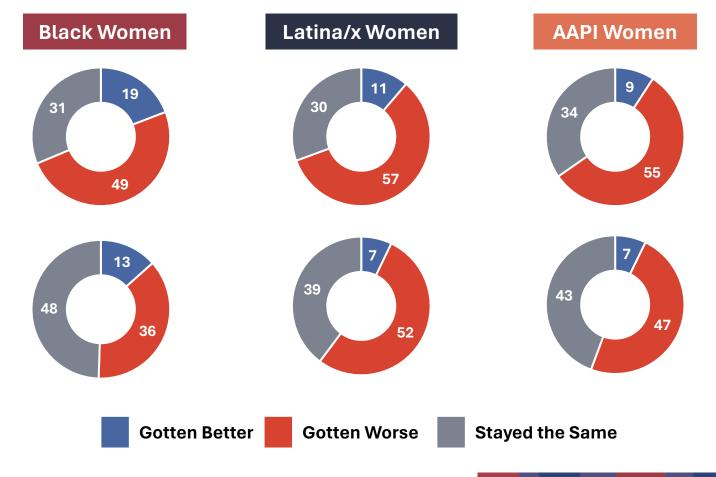
Women of color think things have gotten worse in the country over the last year. There is deep and broad agreement among women of color that racism has gone on for too long and we need leaders who will address it.

Black, Latina/x, and Asian American and Pacific Islander women believe the direction of the country over the past year has gotten worse. Thinking about their own communities, Latina/x women think things have gotten worse, Black women think things have stayed about the same (which is not necessarily good), and Asian American and Pacific Islander women split between the same or worse.

#### DIRECTION OF THE COUNTRY AND IN THEIR COMMUNITIES OVER THE PAST YEAR

In general, would you say that over the past year, things in the country have gotten better, gotten worse, or stayed about the same?\*

Would you say that over the past year, things for your community have gotten better, gotten worse, or stayed about the same?\*

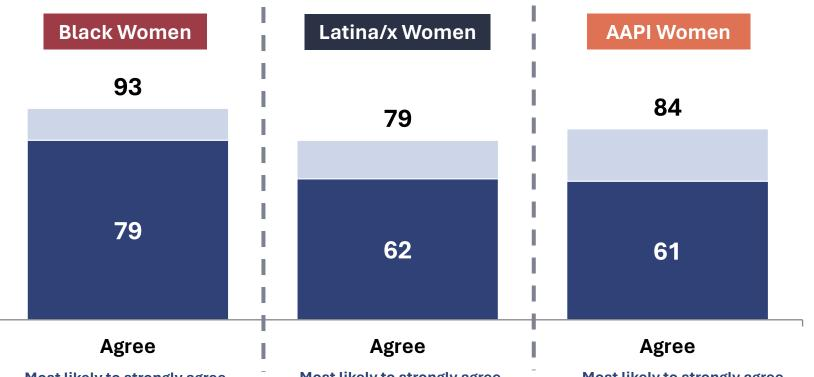


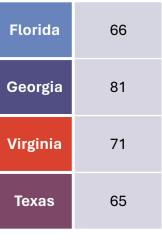
<sup>\*</sup>split sampled question

A shared value that drives women of color is the belief that racism has gone on too long and that there is a dire need for elected officials who will address it. This is a core value for Black women voters.

#### PLEASE TELL ME IF YOU AGREE OR DISAGREE WITH THE STATEMENT

Racism has gone on for too long in America, and it's time we have a leader who will create the systems of racial justice that are long overdue.





#### %strongly agree

#### Most likely to strongly agree

Unmarried with a partner<sup>^</sup> – 91% Older college-educated - 90% Strong Democrats - 88% Divorced – 88% Older Democrats – 87%

Rural - 87%

#### Most likely to strongly agree

LGBTQIA people^ - 87% Under 30 – 80% Strong Democrats - 80% Older Democrats - 80%

#### Most likely to strongly agree

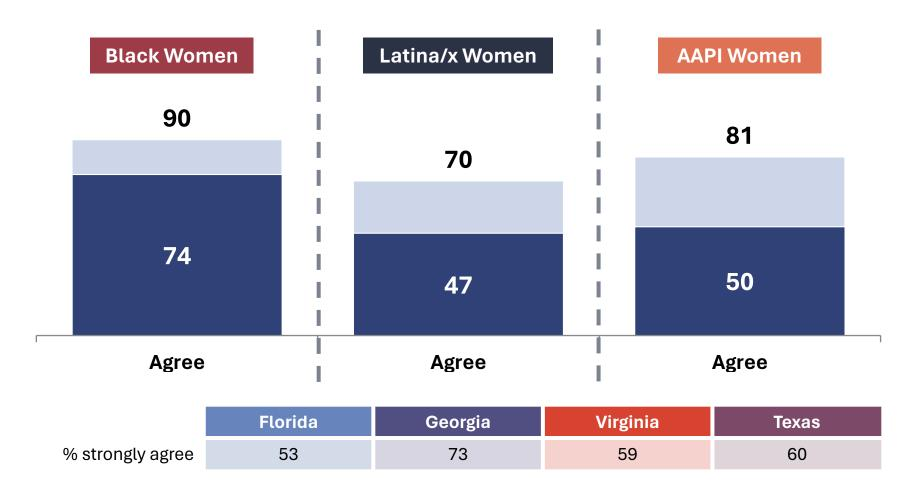
Strong Democrats – 78% Younger Democrats – 73%

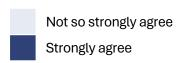
Not so strongly agree Strongly agree

Black, Latina/x, and Asian American and Pacific Islander women solidly agree that they want their elected officials to understand how their experiences and needs differ from those of white women. This is especially salient to Black women.

#### PLEASE TELL ME IF YOU AGREE OR DISAGREE WITH THE STATEMENT

As a woman of color, I want my elected officials to understand how my experience and my needs differ from white women's.







## Voting in 2024







Women of color are a powerful voting group. They are motivated to vote and show high potential to engage more deeply if leaders address the issues they care about. They want to see real change on the issues that impact their lives.

#### The 2024 election is overwhelmingly important to women of color.

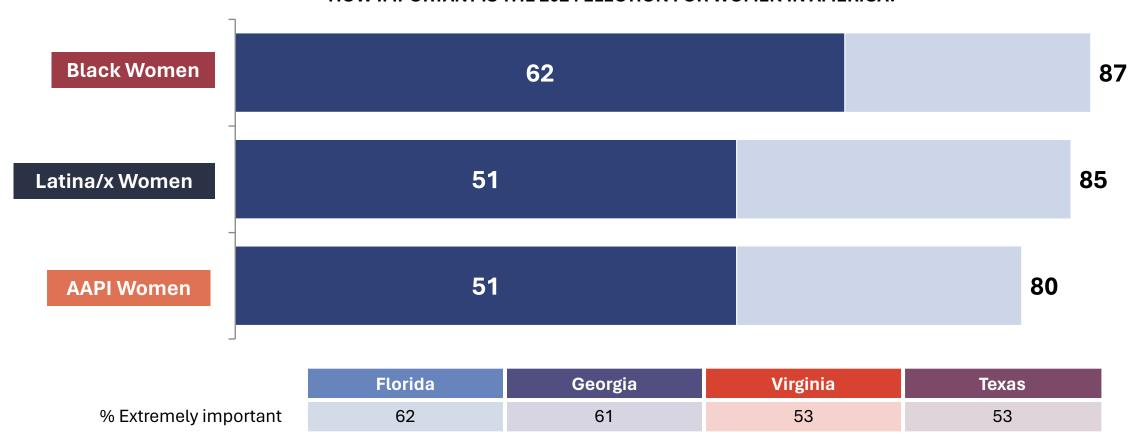
Solid majorities of Black, Latina/x, and Asian American and Pacific Islander women say the 2024 election is extremely important, and nearly nine in ten say it is extremely or very important.

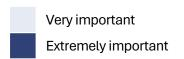
#### **HOW IMPORTANT IS THE 2024 ELECTION?\* Black Women** 86 60 Latina/x Women 58 87 **52** 88 **AAPI Women** Florida Georgia Virginia **Texas** % Extremely important 71 66 44 62

#### The 2024 election is overwhelmingly important to women of color.

Similarly, majorities of Black, Latina/x, and Asian American and Pacific Islander women say the 2024 election is extremely important for women in America.

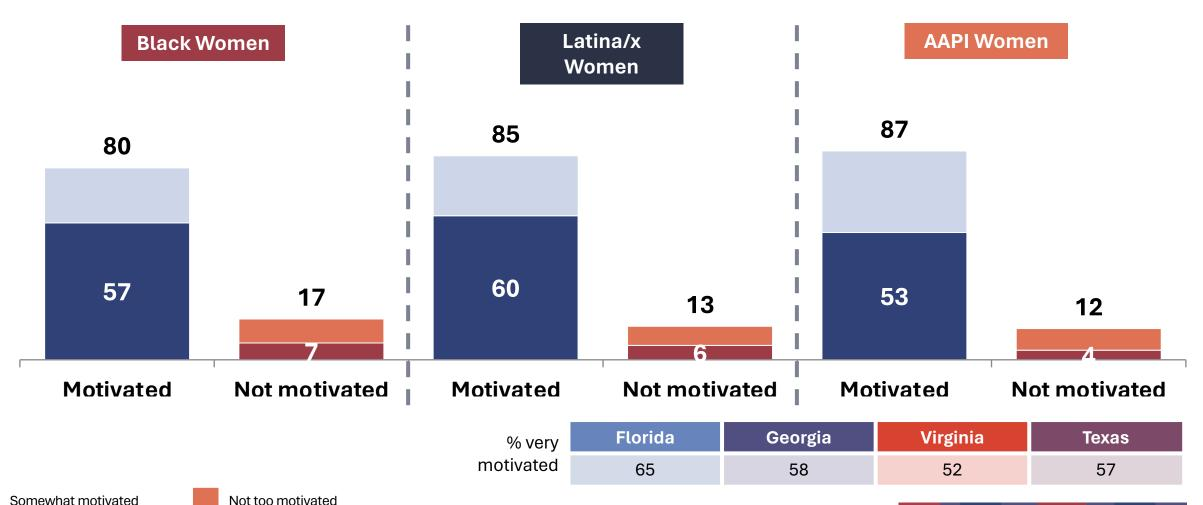
#### **HOW IMPORTANT IS THE 2024 ELECTION FOR WOMEN IN AMERICA?\***





Black, Latina/x, and Asian American and Pacific Islander women are high potential voters. Solid majorities of women of color say they are very motivated to vote. When leaders talk about the issues that matter to them, their intense motivation and likelihood to vote will grow.

SOME PEOPLE FEEL VERY MOTIVATED TO VOTE IN THIS NOVEMBER ELECTION WHILE OTHERS DON'T FEEL MOTIVATED AT ALL, AND MANY ARE IN BETWEEN. HOW ABOUT YOU — HOW MOTIVATED ARE YOU TO VOTE IN NOVEMBER?

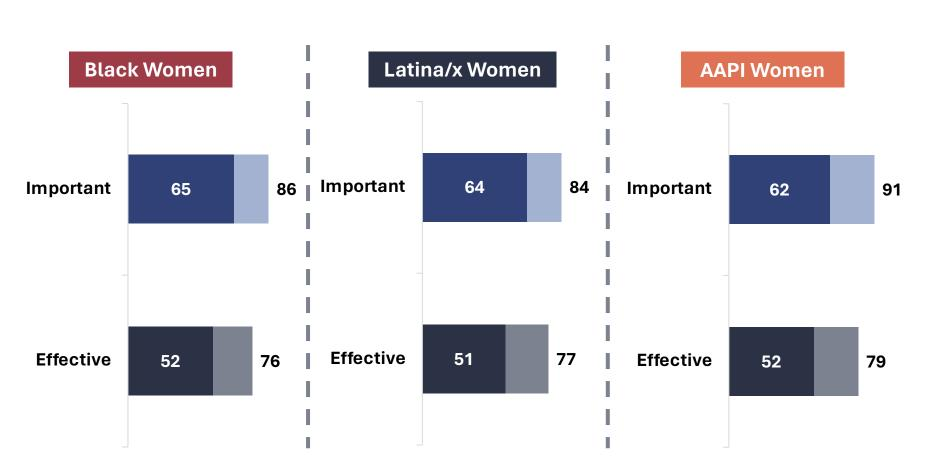


Very motivated

Not at all motivated

Voting in elections is the most important and most effective action that Black, Latina/x, and Asian American and Pacific Islander women utilize to create the change they want to see in the country. This is also rated the most important and effective action across state. Half of women of color see voting as very effective in creating the change they want, underscoring that the experiences and priorities of women of color are not represented in political or policy discussions.

#### [HOW IMPORTANT/HOW EFFECTIVE\*] ARE THE FOLLOWING ACTIONS TO YOU PERSONALLY TO CREATE THE CHANGE YOU WANT TO SEE IN THE COUNTRY? VOTING IN ELECTIONS



	Extremely important	Important
Florida	73	88
Georgia	72	89
Virginia^	56	71
Texas	61	83

	Extremely effective	Effective
Florida	52	74
Georgia	52	73
Virginia^	49	82
Texas	50	78

## Women of color vote because they want to see real change on the issues that impact their lives. The way Black, Latina/x, and Asian American and Pacific Islander women plan on voting represents their feelings about how policies impact their lives, their need for change, and their values.

#### GENERALLY SPEAKING, DOES THE WAY YOU PLAN ON VOTING MAINLY REPRESENT...?

	Black Women	Latina/x Women	AAPI Women
Your feelings about how policies will impact your life	23%	18%	18%
A need for change	18%	21%	19%
Your values	17%	20%	23%
A focus on national issues	11%	15%	13%

Across women of color, less than 10% say the way they plan on voting mainly represents support for a candidate, support for a political party, a focus on state issues, or their feelings about a specific issue.

### A similar pattern emerges in the key states, where women of color vote because they want to see real change on the issues that impact their lives.

Texan women of color also say it mainly represents a focus on national issues.

#### GENERALLY SPEAKING, DOES THE WAY YOU PLAN ON VOTING MAINLY REPRESENT...?

	Florida	Georgia	Virginia	Texas
Your feelings about how policies will impact your life	19%	29%	21%	19%
A need for change	19%	19%	15%	17%
Your values	20%	18%	23%	16%
A focus on national issues	13%	7%	<b>12</b> %	20%

#### **Issues Around Reproductive Justice are Central to Women of Color**

- Reproductive Justice, people's ability to decide if they want to become a parent, when to become a parent, and how to parent the children they have, is top of mind for women of color voters.
- Women of color's concerns about Reproductive Justice span multiple issues including securing good-paying jobs, accessing affordable healthcare including abortion and birth control, improving maternal health outcomes, and lowering the costs of food, housing, and living.

## What Motivates Women of Color



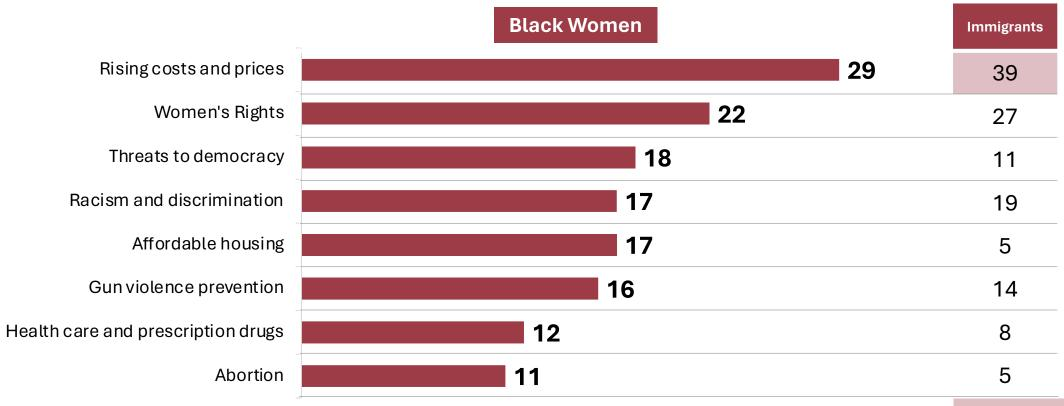
Women of color want to hear and see their experiences and issues addressed by policymakers. Reproductive Justice and economics are deeply intertwined; they cannot be separated from one another. Rising costs are the major issue that will determine women of color's votes this year, followed by women's rights and bodily autonomy including abortion.

### What we learned about Black, Latina/x, and Asian American and Pacific Islander women's issue priorities:

- Black, Latina/x, and Asian American and Pacific Islander women have an expansive issue agenda.
- Rising costs and concerns about the economy is the major issue that will determine Black, Latina/x, and Asian American and Pacific Islander women's vote in this year's elections for President, Senate, Congress, and other offices. These concerns encapsulate many other issues important to women of color, like ensuring access to affordable health care (including abortion and birth control), fair housing, the cost of living, and equal pay.
- Women's rights, when combined with bodily autonomy including abortion, is tied with rising costs as a top voting issue.
- Women of color find every economic, safety, discrimination, reproductive health care, and immigration issue we tested important for Congress to address and advance in the next two years.
- Across race, women are most likely to say it is extremely important for Congress to address and make progress on 1) creating good-paying jobs and 2) ensuring everyone has access to affordable health care.

The issue agenda for Black women voters includes economic concerns, ensuring racial and gender equality, democracy, and gun violence. Rising costs and prices is the most important issue for Black women, followed by women's rights. In a third tier are threats to democracy, racism and discrimination, affordable housing, and gun violence prevention.

WHICH OF THE FOLLOWING ARE THE MOST IMPORTANT ISSUES THAT WILL DETERMINE YOUR VOTE IN THIS YEAR'S ELECTIONS FOR PRESIDENT, SENATE, CONGRESS, AND OTHER OFFICES? (SELECT ONE OR TWO)

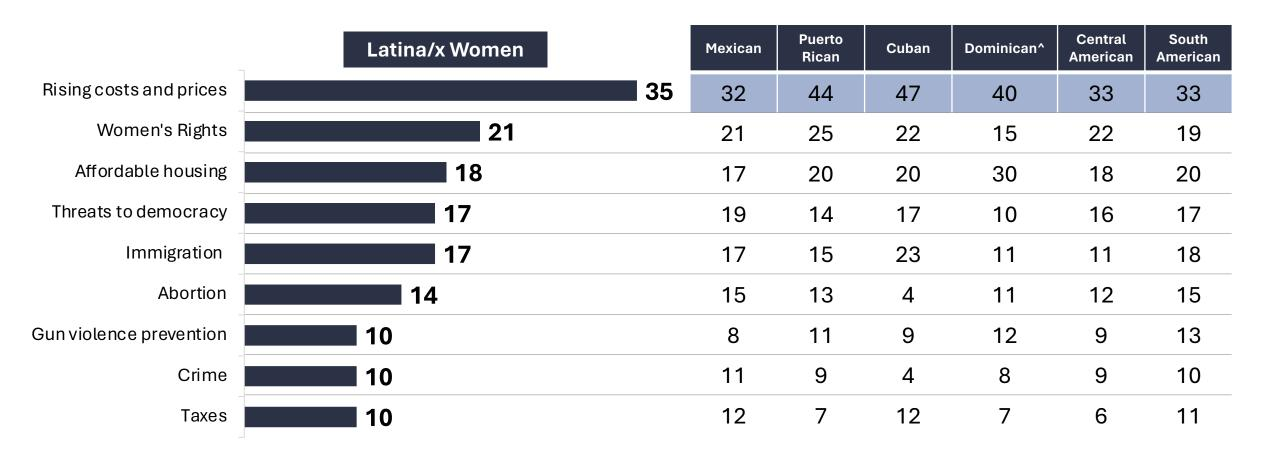


18% say immigration, 11% say crime, and 10% say taxes



For Latina/x women, the top issue is rising costs and prices – and that is true across Latina/x origins. In a second tier is women's rights, and in a third tier are affordable housing, threats to democracy, immigration, and abortion.

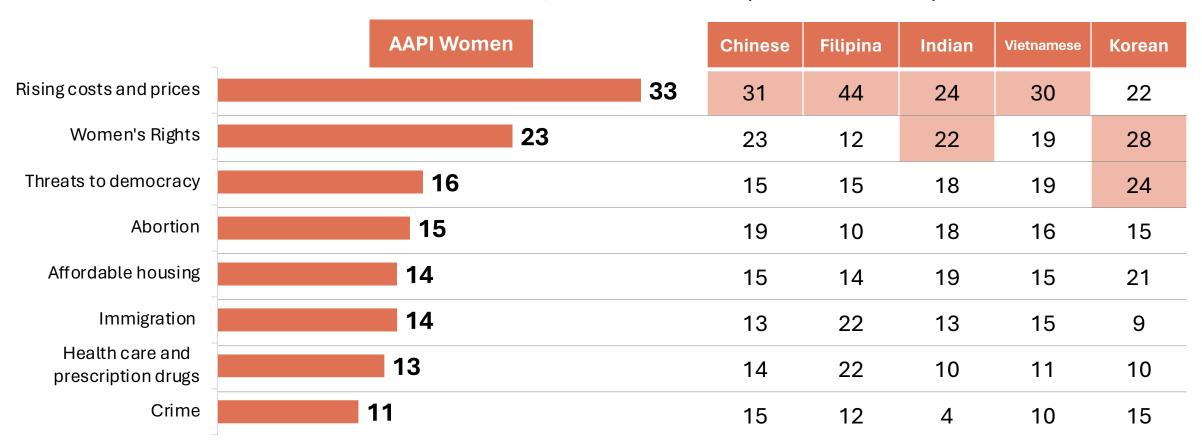
#### WHICH OF THE FOLLOWING ARE THE MOST IMPORTANT ISSUES THAT WILL DETERMINE YOUR VOTE IN THIS YEAR'S ELECTIONS FOR PRESIDENT, SENATE, CONGRESS, AND OTHER OFFICES? (SELECT ONE OR TWO)



Less than 10% say racism and discrimination, health care and prescription drugs, education and schools, jobs, climate change, and equal pay are one of the most important issues that will determine their votes

Rising costs and prices is also the top voting issue for Asian American and Pacific Islander voters and for most ethnic subgroups. Indian women include women's rights in their top tier of voting issues. Korean women include women's rights and threats to democracy. Overall, different ethnic subgroups of AAPI women differ in their priorities for this year's election.

WHICH OF THE FOLLOWING ARE THE MOST IMPORTANT ISSUES THAT WILL DETERMINE YOUR VOTE IN THIS YEAR'S ELECTIONS FOR PRESIDENT, SENATE, CONGRESS, AND OTHER OFFICES? (SELECT ONE OR TWO)

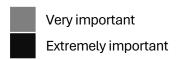


Less than 10% say gun violence prevention, racism and discrimination, education and schools, jobs, taxes, climate change, and equal pay are one of the most important issues that will determine their votes

Black, Latina/x, and Asian American and Pacific Islander women voters overwhelmingly find economic priorities important for Congress to address. They have an expansive view of economic issues, including affordable health care, housing, and child care. They find it important to prioritize paid family and medical leave and equal pay.

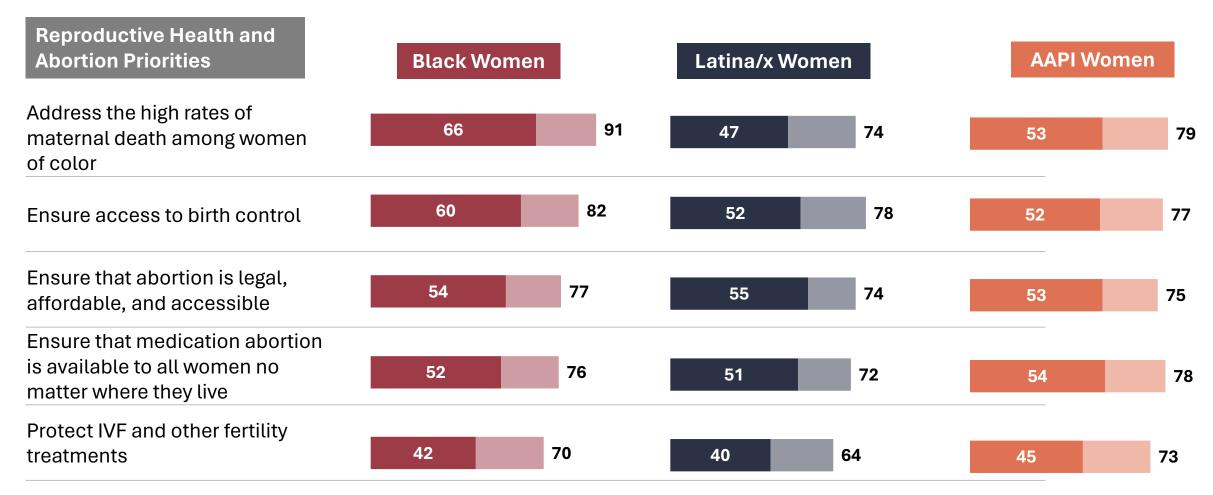
#### HOW IMPORTANT IS IT FOR CONGRESS TO ADDRESS EACH OF THESE ISSUES AND MAKE PROGRESS ON IT IN THE NEXT TWO YEARS?\*

<b>Economic Priorities</b>	Black Women		Latina/x Won	nen	AAPI Won	nen
Create good-paying jobs	71	92	62	88	58	89
Ensure everyone has access to affordable health care	71	92	58	84	58	85
Create more affordable housing options	67	90	55	83	56	82
Make child care affordable	61	86	52	78	48	80
Pass a program that guarantees paid family and medical leave	61	85	46	75	55	85
Address the gender wage gap with equal pay	55	84	40	74	46	75



Every reproductive health and abortion issue tested is important to Black, Latina/x, and Asian American and Pacific Islander women voters. Again, they have an expansive agenda that includes addressing maternal mortality, birth control, abortion, medication abortion, and IVF and fertility treatments.

#### HOW IMPORTANT IS IT FOR CONGRESS TO ADDRESS EACH OF THESE ISSUES AND MAKE PROGRESS ON IT IN THE NEXT TWO YEARS?\*



For Black women voters, the top-tier and second-tier priorities for Congress are focused on ending discrimination, economic concerns like good-paying jobs and affordable health care and housing, criminal justice reform, and addressing maternal death among women of color.

HOW IMPORTANT IS IT FOR CONGRESS TO ADDRESS EACH OF THESE ISSUES AND MAKE PROGRESS ON IT IN THE NEXT TWO YEARS?\*

End discrimination against people or because of their race, ethnicity, or culture

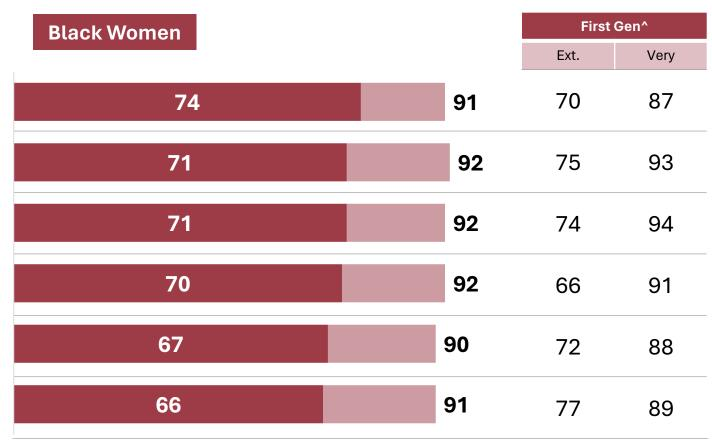
**Create good-paying jobs** 

Ensure everyone has acces to affordable health care

Reform our criminal justice system so it operates fairly and equitably

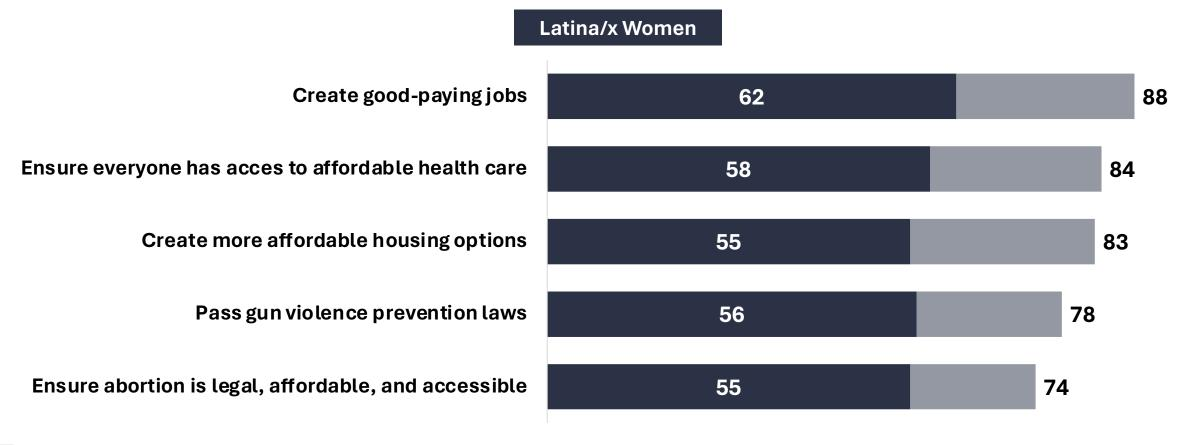
**Create more affordable housing options** 

Address high rates of maternal death among women of color



Top and second-tier congressional priorities for Latina/x women voters include economic concerns like good-paying jobs and affordable health care and housing, safety concerns like passing gun violence prevention laws, and making abortion legal, affordable, and accessible.

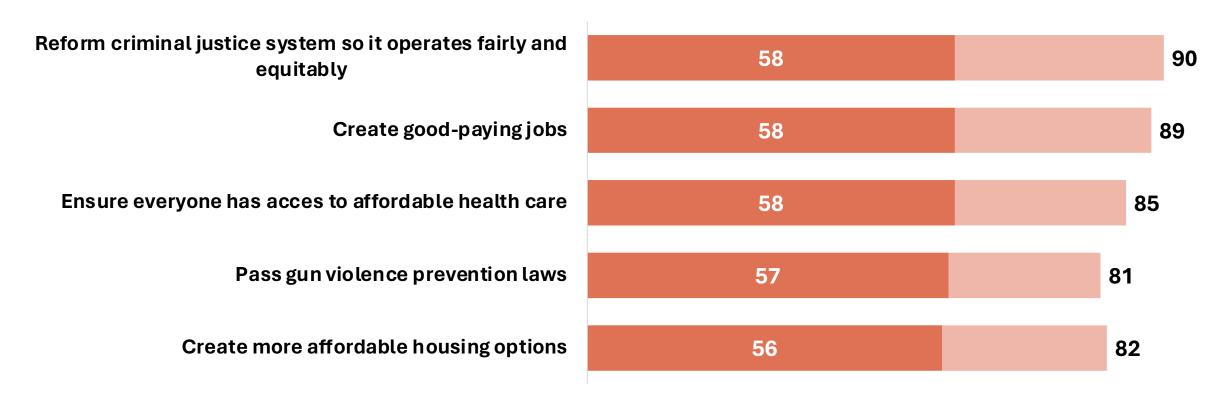
HOW IMPORTANT IS IT FOR CONGRESS TO ADDRESS EACH OF THESE ISSUES AND MAKE PROGRESS ON IT IN THE NEXT TWO YEARS?\*



The most salient congressional priorities for Asian American and Pacific Islander women include safety concerns like criminal justice reform, gun violence prevention, as well as economic concerns like creating good-paying jobs, and access to affordable health care and housing.

HOW IMPORTANT IS IT FOR CONGRESS TO ADDRESS EACH OF THESE ISSUES AND MAKE PROGRESS ON IT IN THE NEXT TWO YEARS?\*

#### **AAPI Women**



#### **Most Important Priority by State**

Women of color in key states have unique top-tier priorities for Congress, but there is common ground. Women of color voters in Florida, Georgia, and Virginia all highly prioritize ending racial/ethnic discrimination, and those in Georgia, Virginia, and Texas all highly prioritize reforming the criminal justice system.

Florida	<ul> <li>Create more affordable housing options – 70%</li> <li>Ensure everyone has access to affordable health care – 65%</li> <li>End discrimination against people because of their race, ethnicity, or culture – 65%</li> </ul>
Georgia	<ul> <li>End discrimination against people because of their race, ethnicity, or culture – 76%</li> <li>Pass gun violence prevention laws – 75%</li> <li>Reform our criminal justice system so it operates fairly and equitably – 73%</li> </ul>
Virginia^	<ul> <li>End discrimination against people because of their race, ethnicity, or culture – 73%</li> <li>Reform our criminal justice system so it operates fairly and equitably – 67%</li> </ul>
Texas	<ul> <li>Create good-paying jobs – 67%</li> <li>Pass gun violence prevention laws – 65%</li> <li>Reform our criminal justice system so it operates fairly and equitably – 65%</li> </ul>

## Reproductive Justice is Key

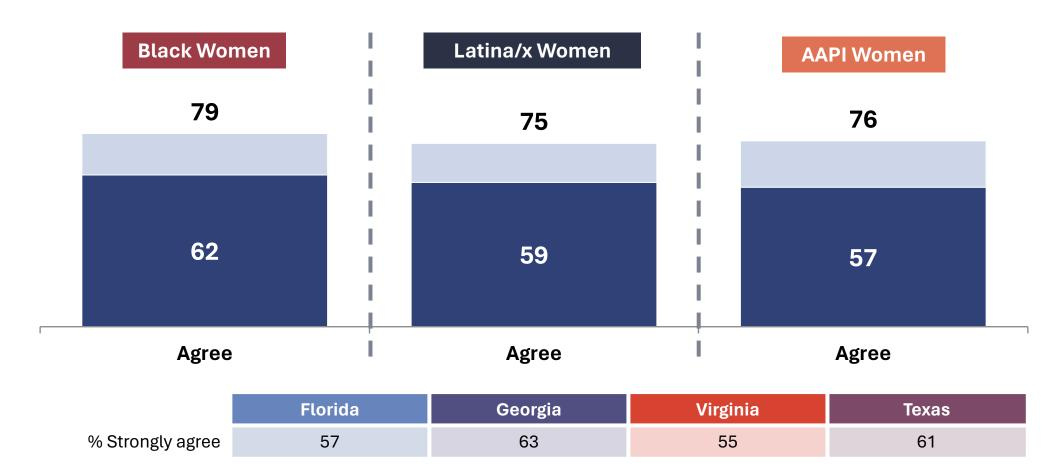


Women of color strongly support abortion care and access. For women of color, the issue is not just one of legality and rights – it is important that all communities have access to and can afford abortion care, no matter where they live or how much money they have.

#### Access to abortion care is a goal for Black, Latina/x, and Asian American and Pacific Islander women.

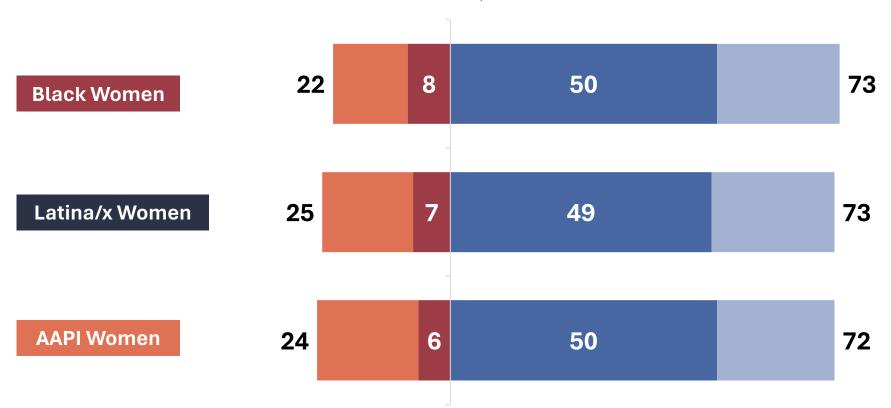
Solid majorities strongly agree that it isn't enough to make abortion legal, we have to make sure people can access abortion care.

EVEN WHEN ABORTION WAS LEGAL IN ALL 50 STATES, IN MANY PLACES, ACCESSING ABORTION CARE WAS EXTREMELY DIFFICULT, AND FOR MANY PEOPLE NEARLY IMPOSSIBLE. DO YOU AGREE OR DISAGREE THAT IT ISN'T ENOUGH TO MAKE ABORTION LEGAL, WE HAVE TO MAKE SURE PEOPLE CAN ACCESS ABORTION CARE?



By about a three to one margin, Black, Latina/x, and Asian American and Pacific Islander women strongly support abortion access, with about half who believe abortions should be legal and generally available and subject to only limited regulation.

I'M GOING TO READ FOUR STATEMENTS. LISTEN CAREFULLY, THEN PLEASE TELL ME WHICH OF THEM IS CLOSEST TO YOUR OWN VIEW.



Two-thirds (66%) of Spanish-speaking Latina/x women strongly support abortion access and nearly half (47%) believe abortions should be legal and generally available and subject to only limited regulation.

Abortions should be legal and generally available and subject to only limited regulation

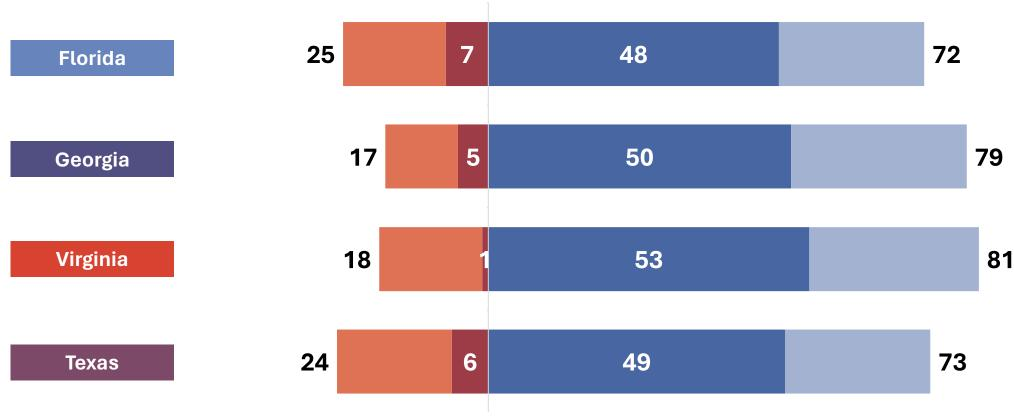
Regulation of abortion is necessary, although it should remain legal in many circumstances

Abortion should be legal only in the most extreme cases, such as to save the life of the person or in the cases of rape or incest

All abortions should be made illegal

### Across states, women of color overwhelmingly support abortion access, especially Georgians and Virginians.

I'M GOING TO READ FOUR STATEMENTS. LISTEN CAREFULLY, THEN PLEASE TELL ME WHICH OF THEM IS CLOSEST TO YOUR OWN VIEW.



Abortions should be legal and generally available and subject to only limited regulation

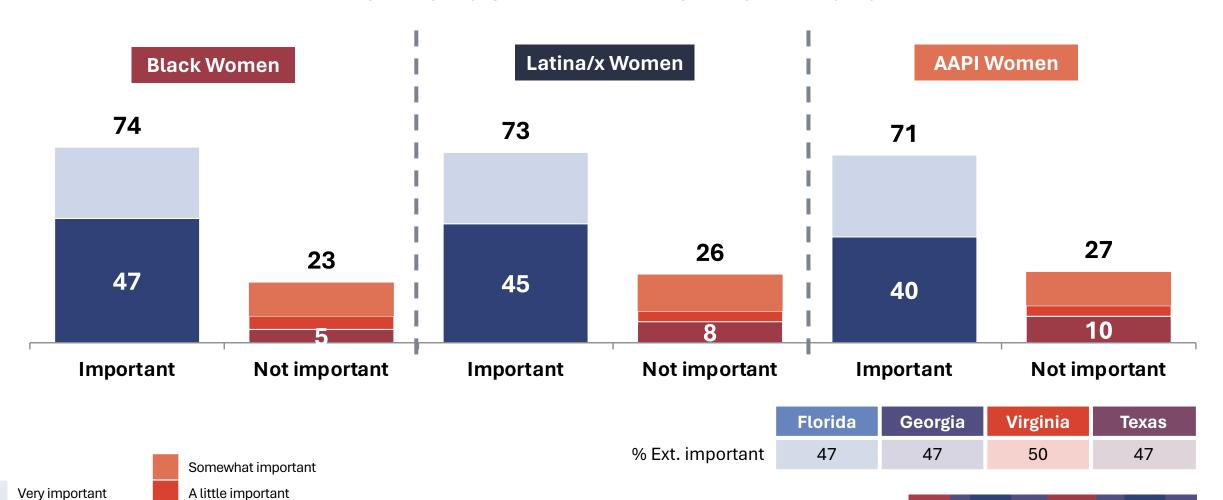
Regulation of abortion is necessary, although it should remain legal in many circumstances

Abortion should be legal only in the most extreme cases, such as to save the life of the person or in the cases of rape or incest

All abortions should be made illegal

Abortion is a critical voting issue in the 2024 election for Black, Latina/x, and Asian American and Pacific Islander women. Pluralities say abortion is an extremely important voting issue, and over seven in ten say it is extremely or very important.

HOW IMPORTANT OF A VOTING ISSUE WILL ABORTION BE FOR YOU IN THE GENERAL ELECTION FOR PRESIDENT, CONGRESS, AND OTHER OFFICES THAT WILL TAKE PLACE IN NOVEMBER OF 2024?



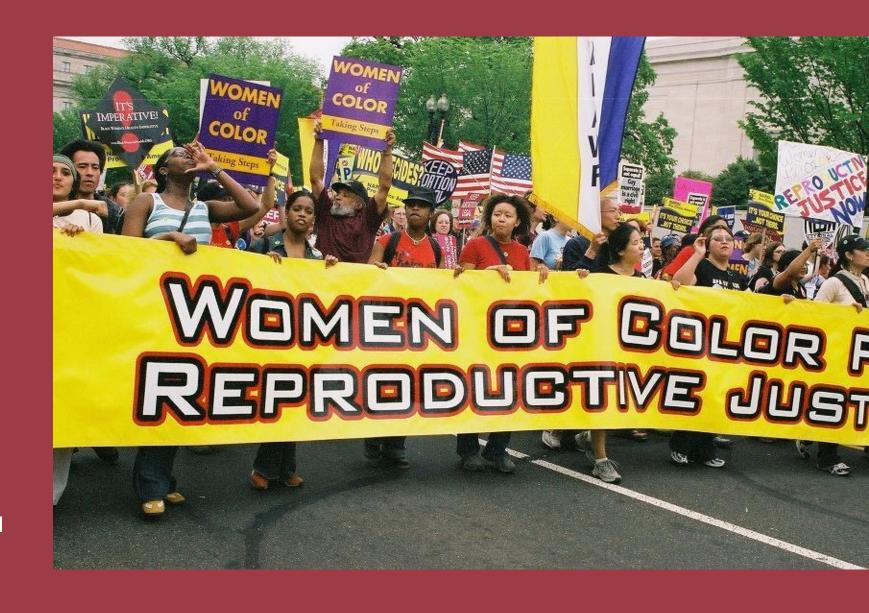
Extremely important

Not important at all

Values statements about Reproductive Justice and abortion resonate as core values to Black, Latina/x, and Asian American and Pacific Islander women. The values that Black, Latina/x, and Asian American and Pacific Islander women agree with invoke individual decision-making, control, bodily autonomy, freedom, punishment-free and judgement-free access, every pregnancy being different, and politicians not making decisions about abortion.

I'M GOING TO READ SOME STATEMENTS. FOR EACH, PLEASE TELL ME IF YOU AGREE OR DISAGREE WITH THE STATEMENT.* (% STRONGLY AGREE)	Black Women	Latina/x Women	AAPI Women
Every pregnancy is different. We can't know someone else's situation or the factors that go into their decision about their pregnancy, but we do know that these decisions must be left to each person.	80	68	70
Each of us should have the power to control our own bodies and lives. Politicians should not be making decisions that affect the control we have over our own bodies.	77	69	70
People should have the freedom to decide whether or not to have a child, and to parent their child in safe and healthy environments.	77	71	69
When someone decides to have an abortion, it should be safe, affordable, and free from punishment or judgment.	76	68	70
Politicians are not medical experts and should not be making decisions about abortion.	76	72	68

## What does this mean?



### There is unity and solidarity between WOC, making them a powerful voting bloc.

- Many of the priorities for AAPI, Black, and Latina/x women stem from systemic racism that
  continues to negatively impact their lives. These intersectional systems of discrimination
  and racism have caused inequities in health, economic security, and maternal mortality
  rates.
- Reproductive Justice people's ability to decide if they want to become a parent, when to become a parent, and how to parent the children they have is top of mind for women of color voters.
- Women of color's concerns about Reproductive Justice span multiple issues including securing good-paying jobs, accessing affordable healthcare including abortion and birth control, improving maternal health outcomes, and lowering the costs of food, housing, and living.
- Voter motivation in this election cycle has been low across the entire electorate. Women of color voters show high potential to break this trend and vote in higher numbers if they see policymakers and politicians speak to and address the issues they care about.
- It is essential to elevate the unity and solidarity between these communities, while also acknowledging the unique nuances across and within their communities.

### Questions?

# Methodology and demographics of Surveyed Black, Latina/x, and Asian American and Pacific Islander women registered voters

#### **Survey Methodology**

- Lake Research Partners and HIT Strategies designed and administered this mixed-method survey that was conducted from March 14 -April 2, 2024, by online, text to online (a portion of the sample received a text to their cell phone with a link to complete the survey online), and phone using professional telephone interviewers.
- The survey reached a total of 3,450 registered voters nationwide which includes base samples of 850 Black women, 850 Latina/x women, and 850 Asian American and Pacific Islander women, with oversamples of 100 Vietnamese women, 100 Korean women, 100 Central American women, 100 South American women, 100 Latina Caribbean women, 100 women of color in Virginia, 100 women of color in Georgia, 100 women of color in Texas, and 100 women of color in Florida. The oversamples were weighed down into their respective base samples to their proper proportion of the universe for a total sample size of 850 Black women, 850 Latina/x women, and 850 Asian American and Pacific Islander women.
- Survey respondents were drawn from Catalist and Dynata and screened to be registered voters. The data is statistically weighted to ensure the sample's demographic and political composition reflects that of registered voters nationwide.
- The margin of error for the base Black women sample is +/-3.4%. The margin of error for the base Latina/x women sample is +/-2.9%. The margin of error for the base Asian American and Pacific Islander women sample is +/-3.0%. In interpreting survey results, all sample surveys are subject to possible sampling error; that is, the results of a survey may differ from those which would be obtained if the entire population were interviewed. The margin of error for oversamples and subgroups is higher.

#### **Demographics of Surveyed Registered Black Women Voters**

Black women voters are majority Democratic, non-college-educated, under age 50, Southern, and urban.

*	Age	
•	Under 30	18
	30-39	21
" .	40-49	19
	50-64	24
//	65+	18
*77	Party Identification	1
	Democrat	72
<b>&gt;</b>	Independent/DK	16
<b>F</b>	Republican	7
	Parental Status	
2000	Parent/Guardian	35
	Childless	65
	Marital Status	
	Married	40
	Unmarried w/Partner	7
	Single	36
	Separated/Divorced	11
_	Widowed	6

	Education	
	High school or less	24
	Post-H.S. / Some College	42
	College graduate	23
	Post-graduate	10
	Country of Birth	
	United States	93
	Another country	6
	First Generation Ameri	can
	Yes	20
	No	80
	Religiosity	
	More than 1x a week	10
<u></u>	Once a week	33
	Once/twice a month	13
	Several times a year	10
	Only on holidays	6
	Almost never	24

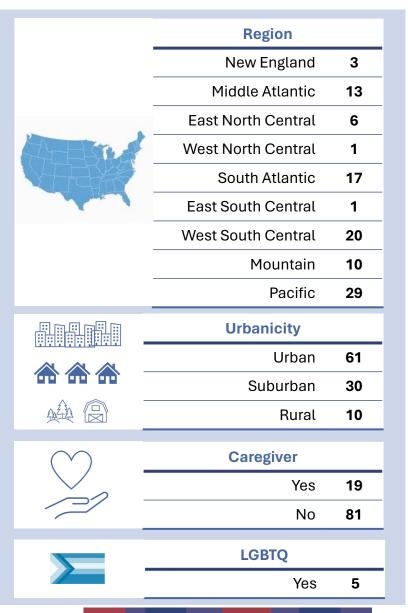
New England 2  Middle Atlantic 13  East North Central 13  West North Central 3  South Atlantic 39  East South Central 10  West South Central 13  Mountain 2  Pacific 6  Urbanicity  Urban 59  Suburban 28  Rural 13  Caregiver  Yes 19  No 81		Region	
Middle Atlantic 13  East North Central 13  West North Central 3  South Atlantic 39  East South Central 10  West South Central 13  Mountain 2  Pacific 6  Urbanicity  Urban 59  Suburban 28  Rural 13  Caregiver  Yes 19			2
West North Central 3  South Atlantic 39  East South Central 10  West South Central 13  Mountain 2  Pacific 6  Urbanicity  Urban 59  Suburban 28  Rural 13  Caregiver  Yes 19			13
South Atlantic 39  East South Central 10  West South Central 13  Mountain 2  Pacific 6  Urbanicity  Urban 59  Suburban 28  Rural 13  Caregiver  Yes 19		East North Central	13
East South Central 10  West South Central 13  Mountain 2  Pacific 6  Urbanicity  Urban 59  Suburban 28  Rural 13  Caregiver  Yes 19	Marie &	West North Central	3
West South Central 13  Mountain 2  Pacific 6  Urbanicity  Urban 59  Suburban 28  Rural 13  Caregiver  Yes 19	VHI W	South Atlantic	39
Mountain 2 Pacific 6  Urbanicity  Urban 59 Suburban 28 Rural 13  Caregiver  Yes 19	A STATE OF THE STA	East South Central	10
Pacific 6  Urbanicity  Urban 59  Suburban 28  Rural 13  Caregiver  Yes 19		West South Central	13
Urbanicity  Urban 59  Suburban 28  Rural 13  Caregiver  Yes 19		Mountain	2
Urban 59 Suburban 28 Rural 13  Caregiver  Yes 19		Pacific	6
Suburban 28 Rural 13  Caregiver  Yes 19		Urbanicity	
Rural 13  Caregiver  Yes 19		Urban	59
Caregiver Yes 19		Suburban	28
Yes 19		Rural	13
	$\bigcirc$	Caregiver	
No 81		Yes	19
		No	81
LGBTQ		LGBTQ	
		Yes	4

#### **Demographics of Surveyed Registered Latina/x Women Voters**

Latina/x women voters are majority Democratic, non-college-educated, under age 50, married, and urban.

<b>.</b>	Age	
•	Under 30	26
	30-39	22
	40-49	18
	50-64	20
/11	65+	15
Page .	Party Identificatio	n
h / )	Democrat	59
<b>**</b>	Independent/DK	15
	Republican	22
_	Parental Status	
	Parent/Guardian	33
	Childless	67
	Marital Status	
	Married	52
	Unmarried w/Partner	10
	Single	26
	Separated/Divorced	7
-	Widowed	4

	Education	
_	High school or less	19
	Post-H.S. / Some College	46
	College graduate	24
	Post-graduate	10
•		
19	Country of Birth	
	United States	74
	Another country	26
	First Generation Ameri	can
	Yes	51
	No	46
	Religiosity	
	More than 1x a week	7
<u></u>	Once a week	38
	Once/twice a month	11
	Several times a year	8
	Only on holidays	8
	Almost never	25

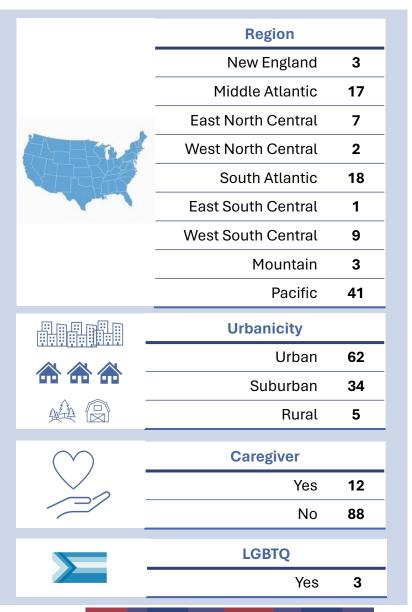


#### Demographics of Surveyed Registered Asian American and Pacific Islander Women Voters

Asian American Pacific Islander women voters are majority Democratic, college-educated, under age 50, married, and urban.

	Age	
<b>₹</b>	Under 30	19
	30-39	19
" •	40-49	18
	50-64	23
/11	65+	20
News.	Party Identification	า
***	Democrat	56
<b>**</b>	Independent/DK	17
<b>F</b>	Republican	23
_	Parental Status	
	Parent/Guardian	12
	Childless	88
_	Marital Status	
	Married	62
<b>₩</b> _	Unmarried w/Partner	6
	Single	21
	Separated/Divorced	3
	Widowed	7

	Education		
	High school or less	10	
	Post-H.S. / Some College	29	
	College graduate	41	
-	Post-graduate	19	
	Country of Birth		
	United States	55	
	Another country	45	
<b>∦</b> *	First Generation American		
	Yes	72	
	No	27	
	Religiosity		
<b>—</b>	More than 1x a week	5	
	Once a week	30	
35	Once/twice a month	12	
	Several times a year	9	
X	Only on holidays	12	
攻	Almost never	29	



### Backgrounds of Surveyed Registered Asian American and Pacific Islander Women Voters, Registered Latina/x Women Voters, and Immigrant Registered Black Women Voters



Less than 1% other Caribbean

19% speak Spanish at home

Language Besides English Spoken at Home  AAPI Ethnicity	by
Chinese women speaking Chinese	9
Indian women speaking Hindi	5
Filipina women speaking Tagalog/Filipino	3
Vietnamese women speaking Vietnamese	1
Korean women speaking Korean	<1

_	Asian American or Pacific Islander			
*3	Chinese	28		
8	Indian	19		
	Filipino	12		
*	Vietnamese	8		
<b>* ★</b>	Korean	6		
•	Japanese	6		
C	Pakistani	4		
	Other	3		
Adde	Cambodian	2		
	Bangladeshi	2		
* * * * * *	Hmong	1		
<u>.</u>	Nepalese	1		
	Indonesian	1		
<b>**</b>	Native Hawaiian	1		

Less than 1% Laotian, Thai, Burmese, Bhutanese, Maldivian, Sri Lankan

	Black Immigrants Countr Origin	y of
$\boldsymbol{\times}$	Jamaica	29
	Guyana	10
	Nigeria	10
	Ethiopia	10
e	Haiti	7
	South Africa	6
*	The Dominican Republic	2
	Trinidad and Tobago	2
*	Ghana	1
	Another country	20

Less than 1% Egypt, Somalia, Eritrea, Kenya

#### **Demographics of Surveyed Registered Women of Color Voters in Key States**

Under 30 17 17 27	
onder 30 17 17 27	22
30-39 <b>18 18 19</b>	21
40-49 <b>19 22 17</b>	22
50-64 <b>29 29 24</b>	21
65+ 17 14 13	13
Party Identification FL GA VA	TX
Democrat <b>59 66 52</b>	57
Independent 13 17 26	17
Republican 23 7 16	20
Education FL GA VA	TX
High school or less 17 14 14	10
Post-H.S. / Some College 44 45 43	51
College graduate 23 22 25	26
Post-graduate 15 17 17	13
Race FL GA VA	TX
Black or African American 40 82 65	34
Latina/x or Hispanic 55 12 19	55
Asian American or Pacific Islander 8 7 17	12

	Country of Birth	FL	GA	VA	TX
	United States	69	89	77	76
	Another country	31	11	23	23
∦** 	First Gen. American	FL	GA	VA	TX
	Yes	49	24	39	35
<u> </u>	No	49	74	61	64
	Religiosity	FL	GA	VA	TX
T	More than 1x a week	11	8	8	8
<b>=</b>	Once a week	38	34	40	31
25	Once/twice a month	9	15	14	14
00	Several times a year	7	10	13	15
*	Only on holidays	10	3	7	8
₩	Almost never	22	26	15	23
	Urbanicity	FL	GA	VA	TX
	Urban	63	49	61	54
	Suburban	29	38	32	36
	Rural	8	13	7	10
<b>&gt;</b>	LGBTQ	FL	GA	VA	TX
	Yes	4	6	2	4
_					

## Please reference our website for additional findings.